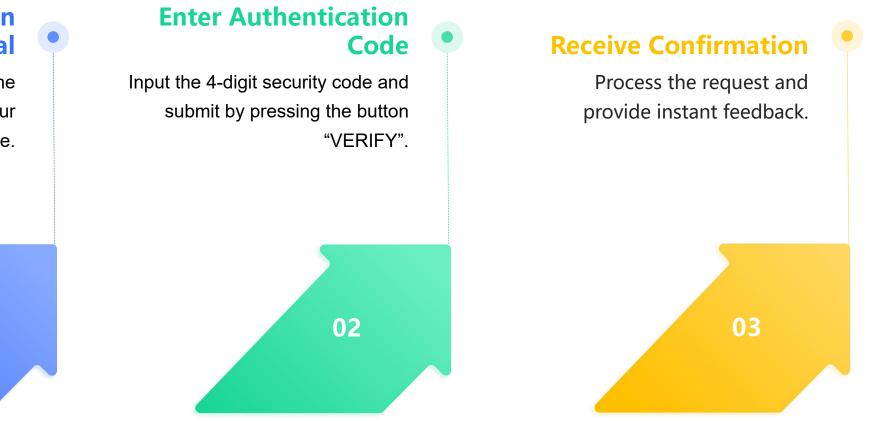
GPNE Anti-Counterfeiting Verification

How to use the verification system

Here's how to use the verification system

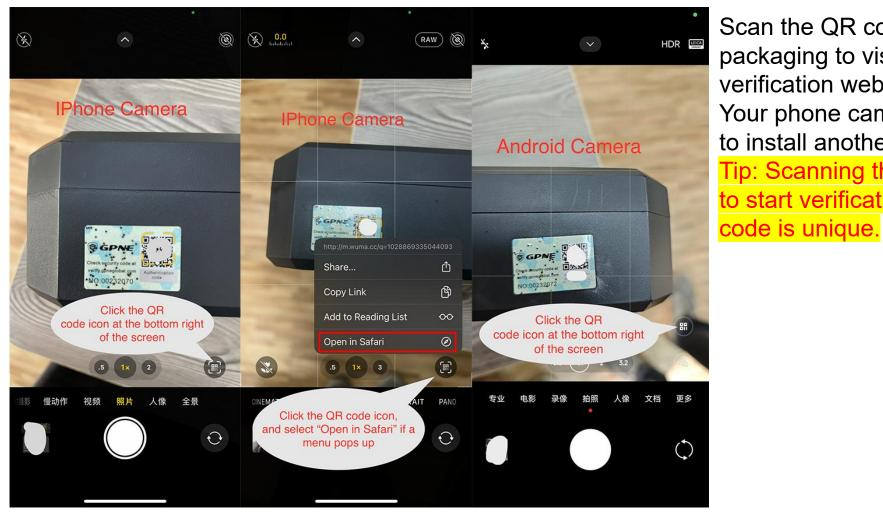


Access the Verification Portal

Scan the QR code found on the product packaging to visit our dedicated verification website.

01

1.Access the Verification Portal



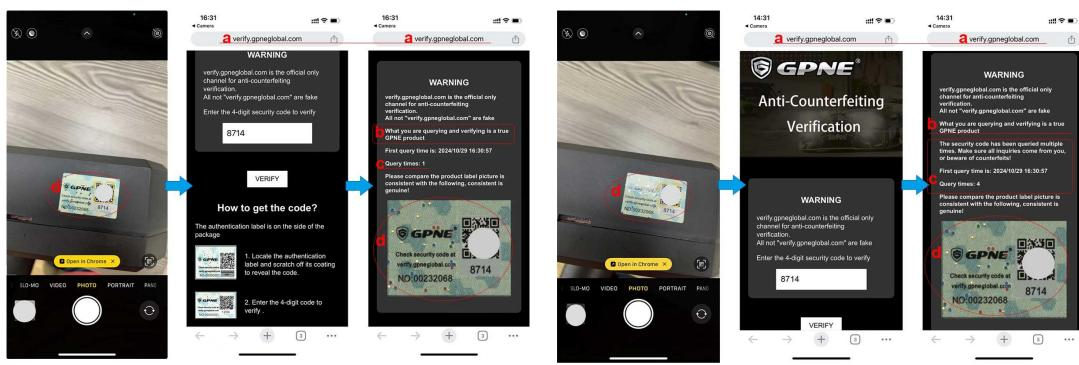
Scan the QR code found on the product packaging to visit our dedicated verification website. Your phone camera can do this, no need to install another QR code scanning app. Tip: Scanning the QR code is the only way to start verification process as each QR

2.Enter Authentication Code

Input the 4-digit security code and submit by pressing the button "VERIFY".



3. Receive Confirmation-The follow is genuine



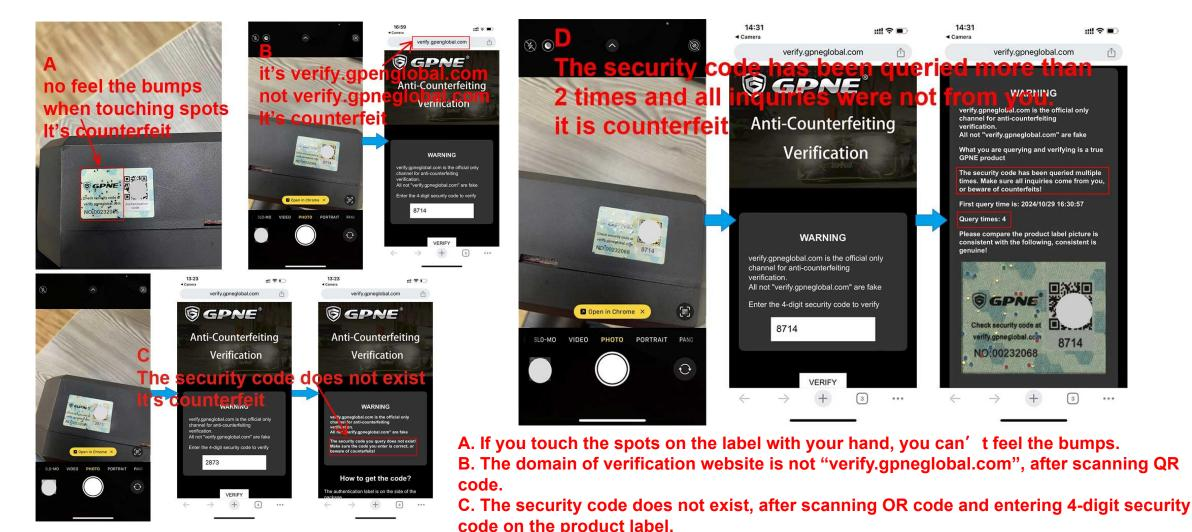
It's genuine

- a: The domain is "verify.gpneglobal.com".
- b: You receive the message indicating that your querying is true GPNE product.
- c: First query.
- d: The label on the product packaging is consistent with the confirmation picture.
- Tip: Each label has the unique design.

It's genuine

- a: The domain is "verify.gpneglobal.com".
- b: You receive the message indicating that your querying is true GPNE product.
- c: All inquiries were from you.
- d: The label on the product packaging is consistent with the confirmation picture.
- Tip: Each label has the unique design.

3. Receive Confirmation-The follow is counterfeit



D. The security code has been queried more than 2 times and all inquiries were not from you.